# Winston Tweed Tie

Designed by Two of Wands

Pattern No.

Yarn: Lion Brand<sup>®</sup> Color Theory<sup>®</sup>

Level 2 Easy







# **WINSTON TWEED TIE**



Copyright © 2022 Two of Wands

### **MATERIALS**

- 1 skein each Lion Brand Color Theory in Stonewash (619-109W) for color A and Satellite (619-149X) for color B (worsted, weight 4; 246yds/225m per skein)
- Size US 7 (4.5mm) knitting needles
- Tapestry needle

# **GAUGE**

24 sts + 32 rows = 4"/10 cm in garter stitch mosaic knitting

# FINISHED DIMENSIONS

**A** Width: 2.5"/6.5cm **B** Length: 56"/142cm

# **ABBREVIATIONS**

All Two of Wands patterns are written in standard US terms.

**CO** Cast on

K Knit

**Rep** Repeat

**RS** Right side

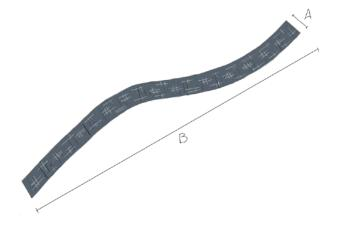
**Sl** Slip

**St(s)** Stitch(es)

WS Wrong side

**Wyib** With yarn in back

Wyif With yarn in front



## **NOTES**

Tie is worked in mosaic knitting, which is a slip stitch technique using two colors. The color worked as the first stitch of the row is considered the dominant color. Each dominant color of the chart is knit, while the contrast color is slipped. Mosaic knitting can be worked in stockinette or garter stitch, but for the purposes of this pattern it will be worked in garter stitch. Chart is read from right to left on RS rows and left to right on WS rows. All sts are slipped purlwise with yarn either in back on RS rows or in front on WS rows.

## **PATTERN**

With color A, CO 15 sts.

Set up: K 2 rows with color A.

Change to color B.

Begin chart:

**Row 1 (RS)** K 7, sl 1, K 1, sl 1, K 5.

Row 2 and all WS rows: K each dominant color and sl each contrast color.

Change to color A.

**Row 3** K 2, sl 1, K 5, sl 1, K 3, sl 1, K 2.

Change to color B.

**Row 5** \*K 1, sl 1, rep from \* to last st, K 1.

Change to color A.

**Row 7** K 6, sl 1, K 1, sl 1, K 3, sl 1, K 2.

Change to color B.

**Row 9** K 1, sl 1, K 9, (sl 1, K 1) twice.

Change to color A.

**Row 11** K 6, sl 1, K 1, sl 1, K 6.

Change to color B.

**Row 13** (K 1, sl 1) twice, K 9, sl 1, K 1.

Change to color A.

**Row 15** K 2, sl 1, K 3, sl 1, K 1, sl 1, K 6.

Change to color B.

**Row 17** \*K 1, sl 1, rep from \* to last st, K 1.

Change to color A.

**Row 19** K 2, sl 1, K 3, sl 1, K 5, sl 1, K 2.

Change to color B.

**Row 21** K 5, sl 1, K 1, sl 1, K 7.


Change to color A.

**Row 23** K 2, sl 1, K 9, sl 1, K 2.

Rows 25-432 Rep chart rows 1-24, 17 more times.

Finish: K 1 more row with color A. Bind off.


Secure and weave in all ends.



Color A

Color B

V Slip purlwise with yarn in back on RS rows and yarn in front on WS rows



# TWOOFWANDS.COM • @TWOOFWANDS

Share your projects made using Two of Wands patterns on Instagram with the hashtag #crewofwands to get featured on the @twoofwands page and be in the running for monthly pattern giveaways!

The pattern and photographs of this design are the property of Two of Wands and are for personal, non-commercial use only. These patterns files are protected by US copyright, and you may not distribute or sell them electronically or physically. Small batch sales of finished pieces made from this pattern are permitted, but seller must use their own photographs and credit must be given to Two of Wands as the designer.